South Sudan

Integrated Disease Surveillance and Response (IDSR)

Epidemiological Update W15 2018 (Apr 9- Apr 15)





Major Epidemiological Developments W13 2018

•	Completeness for	IDSR r	reporting a	at county	level	was	60%.	Completeness	for	EWARS	reporting	from	IDP	sites
	was 78%.													

- A total of 19 alerts were reported, of which 95% have been verified. 0 alerts were risk assessed and 0 required
 a response.
- Rift Valley Fever outbreak Yirol East with 43 suspect human cases including 6 confirmed; 3 probable; 26 non-cases; and 8 pending classification. Nine confirmed animal cases (cattle).
- Suspect rabies cases continue to be reported in Bentiu PoC with a cumulative of 139 suspect cases including 2 deaths reported since Dec 2017. Community engagement, social mobilization, and risk communication, preventive vaccination, and discussions on curling stray dogs are underway.
- Hepatitis E cases have been confirmed in Bentiu PoC and Old Fangak where a total of seven suspect cases
 have been reported. Out of the eight suspect cases; 7 have been confirmed IgM positive for HEV by ELISA (6
 positive in Bentiu PoC and 1 positive in Old Fangak). The Ministry of Health and partners are working together
 to enhance surveillance, case investigation, sample collection, supportive clinical care, and WASH.

Surveillance | IDSR surveillance indicators

Table 1 | IDSR surveillance performance indicators by county (W15 2018)

Hub	Reporting		Performance (\	W15 2018)	Performance (C	Performance (Cumulative 2018)	
	# counties	# reports received	Completeness	Timeliness	Completeness	Timeliness	
Aweil	5	2	40%	40%	81%	81%	
Bentiu	9	7	78%	78%	77%	55%	
Bor	11	3	27%	27%	49%	43%	
Juba	6	3	50%	50%	70%	58%	
Kwajok	7	7	100%	100%	95%	89%	
Malakal	13	1	8%	8%	26%	11%	
Rumbek	8	7	88%	88%	95%	94%	
Torit	8	5	63%	63%	88%	63%	
Wau	3	3	100%	67%	90%	75%	
Yambio	10	10	100%	100%	99%	99%	
South Sudan	80	48	60%	59%	72%	59%	

- Completeness for IDSR reporting at county level was 60% in week 15 and cumulatively at 72% for 2018
- Timeliness for IDSR reporting at county level was 59% in week 15 and cumulatively at 59% for 2018





Surveillance | Trend in IDSR completeness

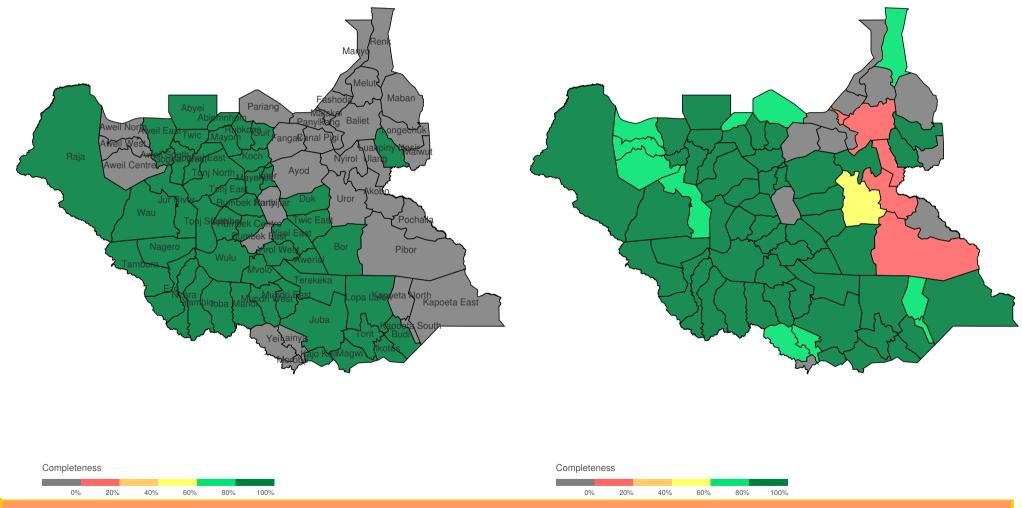
Figure 1 | Trend in IDSR completeness over time¹



The graph shows completeness for weekly reporting at county level. The national average currently stands at **72%**.



Map 1b | Map of IDSR completeness by county (2018)



- Counties that submitted IDSR reports in W15 are shown in green in map 1a
- Counties that did not submit IDSR reports in W15 are shown in grey in map 1a

Surveillance | EWARS surveillance indicators

Table 4 | EWARS surveillance performance indicators by partner (W15 2018)

Partner	Performance		Reporting (W1	Reporting (W15 2018)		Reporting (Cumulative 2018)	
	# sites	# reports received	Completeness	Timeliness	Completeness	Timeliness	
CMD	2	2	100%	100%	100%	100%	
GOAL	2	2	100%	100%	100%	81%	
HLSS	1	1	100%	100%	100%	100%	
IMA	5	4	80%	80%	64%	59%	
IMC	7	4	57%	57%	62%	61%	
IOM	10	10	100%	100%	85%	85%	
IRC	1	1	100%	100%	94%	94%	
Medair	2	2	100%	100%	97%	91%	
MSF-E	2	2	100%	100%	88%	81%	
MSF-H	2	0	0%	0%	56%	50%	
SMC	6	4	67%	67%	58%	57%	
UNIDO	1	1	100%	100%	94%	94%	
UNKEA	2	2	100%	100%	81%	81%	
World Relief	1	1	100%	100%	100%	75%	
Total	46	36	78%	78%	74%	71%	

Timeliness and completeness for EWARN/IDP reporting stands at 78% for week 15 while cumulatively, completeness and timeliness are 74% and 71% respectively for 2018





Alert | Alert performance indicators

Table 7 | Alert performance indicators by Hub

Hub	W15		Cumulative (2018)		
	# alerts	% verif.	# alerts	% verif.	
Aweil	0	0%	21	71%	
Bentiu	1	100%	31	58%	
Bor	2	100%	23	39%	
Juba	3	100%	30	70%	
Kwajok	3	100%	24	100%	
Malakal	2	50%	25	56%	
Rumbek	1	100%	22	50%	
Torit	1	100%	23	61%	
Wau	1	100%	11	45%	
Yambio	5	100%	44	57%	
South Sudan	19	95%	254	61%	

Table 8 Summary of key alert indicators

W15	Cumul	Cumulative (2018)					
19	254	Total alerts raised					
95%	61%	% verified					
0%	0%	% auto-discarded					
0%	2%	% risk assessed					
0%	1%	% requiring a response					

A total of 19 alerts were reported in week 15 with 95% of the alerts in week 15 being verified; 0% were risk assessed and 0% required a response.





Alert | Event risk assessment

 Table 9 | Alert performance indicators by event

Event	W15		Cumulative (2018)		
	# alerts	% verif.	# alerts	% verif.	
Indicator-based	d surveillance				
Malaria	4	100%	39	62%	
AWD	4	100%	134	56%	
Bloody Diarr.	5	80%	69	44%	
Measles	2	100%	50	70%	
Meningitis	0	0%	0	0%	
Cholera	0	0%	5	100%	
Yellow Fever	0	0%	3	67%	
Guinea Worm	2	100%	11	73%	
AFP	1	100%	42	89%	
VHF	0	0%	1	100%	
Neo. tetanus	0	0%	2	50%	
Event-based su	urveillance				
EBS total	1	100%	10	70%	

Table 10 | Event risk assessment

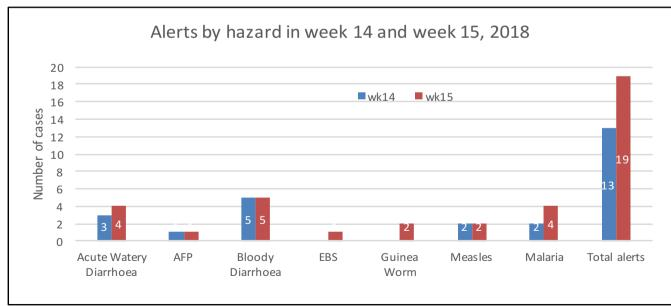
W15	Cumulative (2018)					
0	4	Low risk				
1	1	Medium risk				
0	0	High risk				
0	0	Very high risk				

• During the week, bloody diarrhoea was the most frequent infectious hazard reported.



Alert by disease and county in W14 2018

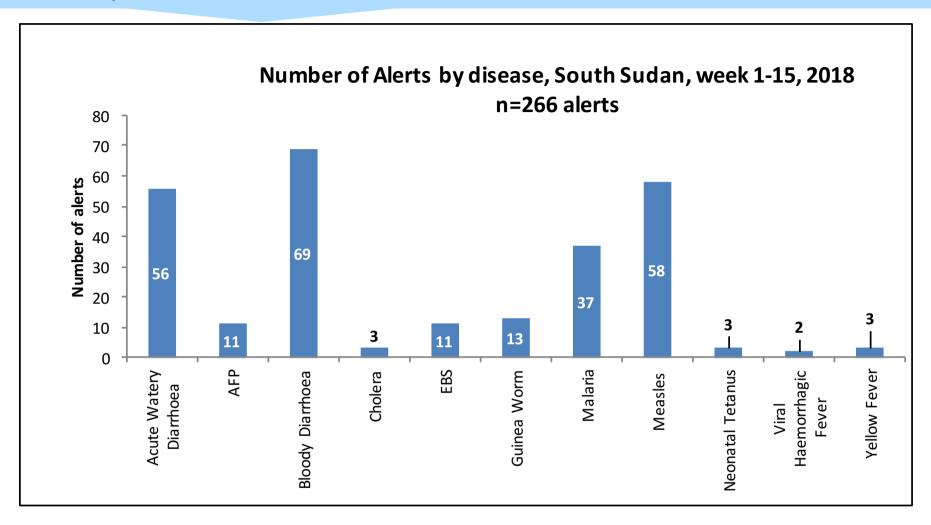
	Acute Watery		Bloody		Guinea			
County	Diarrhoea	AFP	Diarrhoea	EBS	Worm	Measles	Malaria	Total Alerts
Abyei			1				1	2
Bor	1						1	2
Guit			1					1
Ikotos				1				1
Juba						1		1
Jur River			1					1
Malakal			2					2
Maridi	1							1
Mundri West							1	1
Mvolo	1						1	2
Nagero	1							1
Terekeka					1	1		2
Tonj East		1						1
Yirol West					1			1
Total Alerts	4	1	5	1	2	2	4	19



- During week 15, a total of 19 alerts were reported.
- Bloody diarrhoea, acute watery diarrhoea, and malaria were the most frequent alerts reported in the week.
- A bloody diarrhoea protocol and standard operating procedures have been developed and shared with states and partners to facilitate investigation of suspect cases

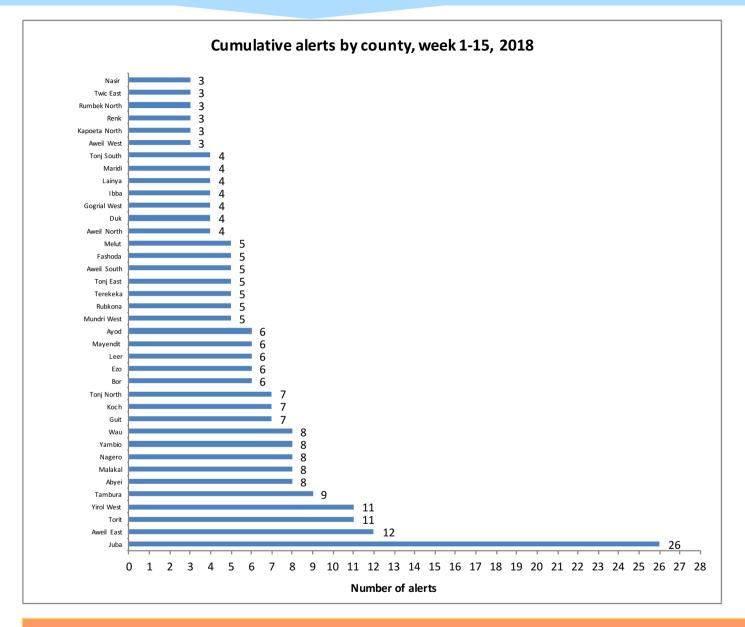






• The Figure shows the cumulative number of alerts triggered in 2018 by hazard and location.



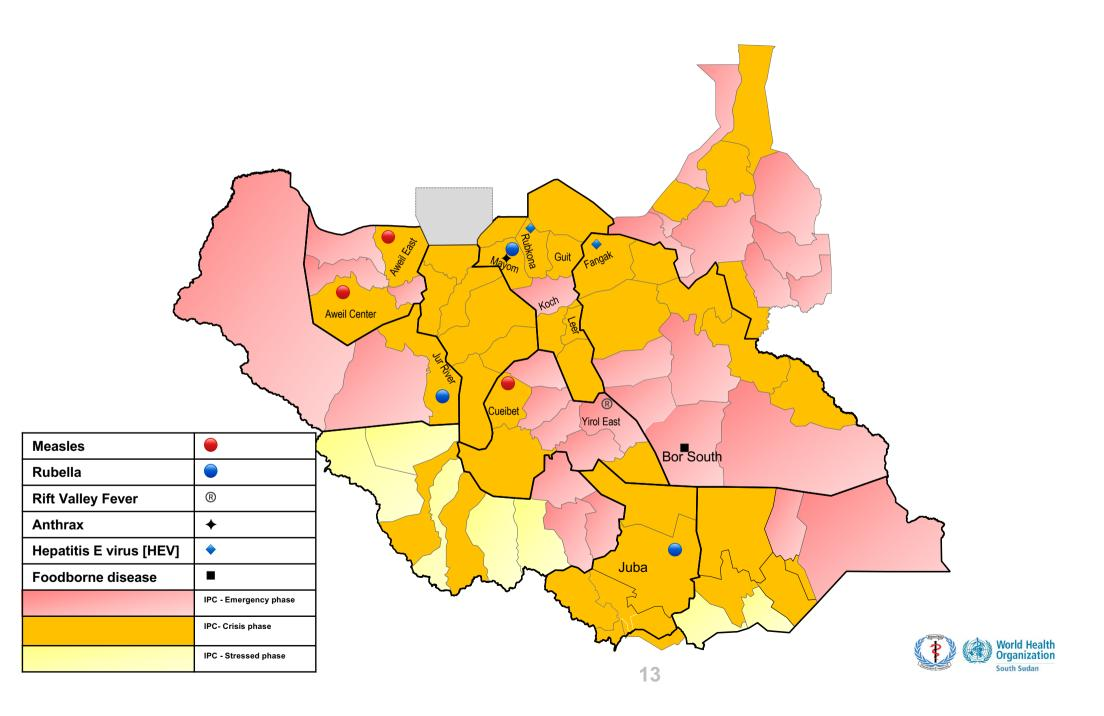


- The Figures show the cumulative alerts triggered in 2018 by location
- Most alerts have been reported from Juba, Aweil East, and Torit.

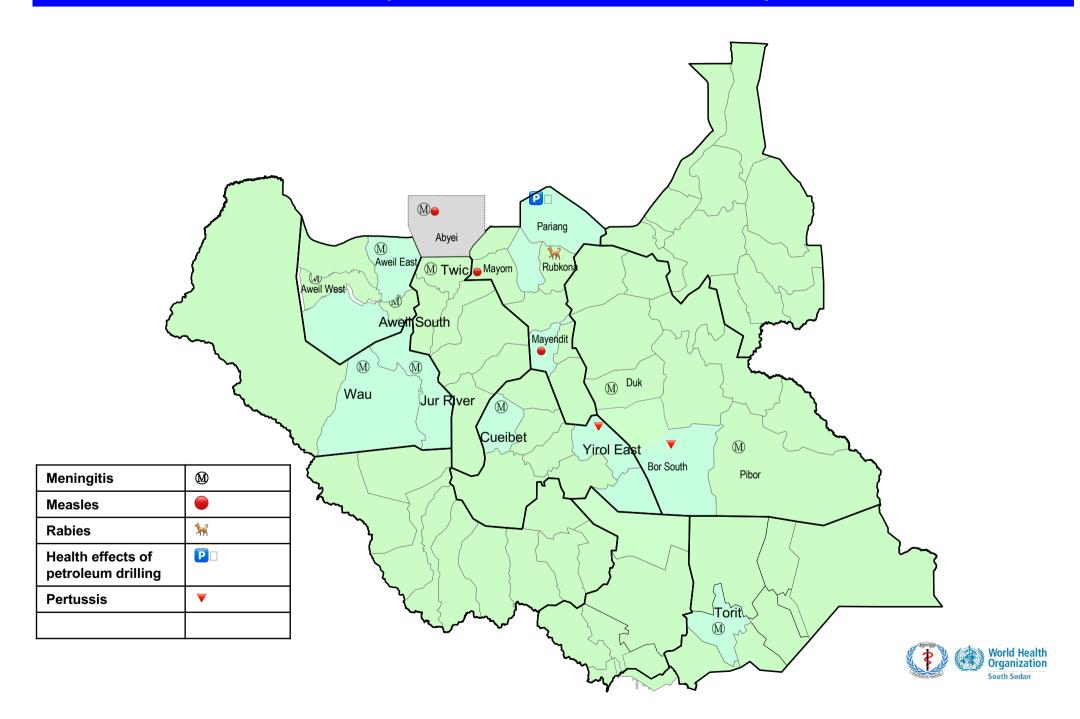
County	OUTCOME	RISK_ASSESS	VERIFICATION	Total Alerts
Acute Watery Diarrhoea			56	56
AFP		1	10	11
Bloody Diarrhoea			69	69
EBS		2	9	11
Guinea Worm	2		11	13
Neonatal Tetanus	2		1	3
Viral Haemorrhagic Fever			2	2
Yellow Fever			3	3
Measles	4	6	48	58
Cholera			3	3
Malaria			37	37
Total Alerts	8	9	249	266

- The Figures show the cumulative alerts by risk assessment state in 2018
- Of the 266 alerts reported in 2018; a total of 249 alerts are at verification stage; and the rest are at risk assessment stage (9 alerts); 8 at outcome stage.

Confirmed Outbreaks South Sudan – 22 April 2018



Suspect Outbreaks South Sudan – 22 April 2018



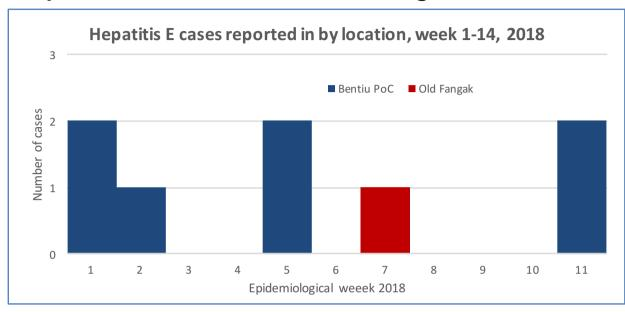
Response | Summary of major ongoing outbreaks

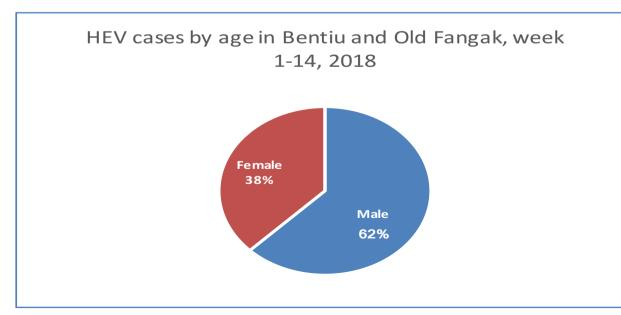
	Location		New cases since	Cumulative	mulative Interventions					
Aetiologic agent	(county)	Date first reported	last bulletin	cases to date (attack rate %)	Case management	Vaccination	Health promotion	WASH		
New epidemics										
Ongoing epidemics										
RVF	Yirol East	28/12/2017	0	43 (0.04)	Yes	N/A	Yes	N/A		
Rubella	Jur River	14/02/2018	7	63 (0.03)	Yes	No	Yes	N/A		
Rubella	Juba	26/02/2018	0	22 (0.0037)	Yes	No	Yes	N/A		
Rubella	Mayom	22/02/2018	0	08 (0.004)	Yes	No	Yes	N/A		
Hepatitis E	Old Fangak	15/02/2018	0	01 (0.001)	Yes	No	Yes	N/A		
Hepatitis E	Bentiu PoC	03/01/2018	0	07 (0.006)	Yes	No	Yes	N/A		
Rabies probable	Bentiu PoC	06/12/2017	0	69 (0.061)	Yes	Yes	Yes	N/A		
Controlled epidemic	CS									
Measles	Aweil Center	6/Jan/2018	0	22 (0.021)	Yes	Yes	Yes	N/A		
Measles	Cueibet	14/10/2017	0	20 (0.012)	Yes	Yes	Yes	N/A		
Measles	Aweil East	05/02/2018	0	31 (0.006)	Yes	Yes	Yes	N/A		
Foodborne	Bor South	18/02/2018	0	434 (29)	Yes	Yes	Yes	N/A		
Cut. Anthrax	Mayom	27/01/2018	0	2 (0.001)	Yes	No	Yes	N/A		
Meningitis	Torit	17/01/2018	0	173 (0.107)	Yes	No	Yes	N/A		





Hepatitis E, Bentiu PoC and Old Fangak

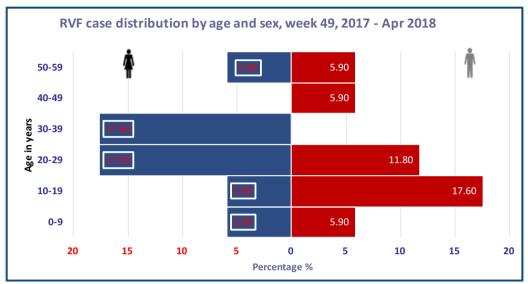


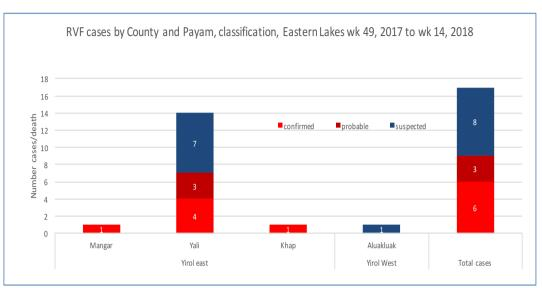


Age	Female	Male	Total cases	% cases
1-4yrs		3	3	37.5%
5-9yrs		1	1	12.5%
15-44yrs	3	1	4	50.0%
Total cases	3	5	8	100.0%

- At least 8 suspect case of Hepatitis E (HEV) have been reported in 2018. Of the eight suspect cases, a total of 7 cases have been confirmed as HEV (6 in Bentiu PoC & 1 in Old Fangak).
- At least 60% of the cases are 1-9 years of age; and 62% being male.
- Arrangements are underway to initiate a comprehensive response working with the local partners to to improve access to case case management and WASH interventions to interrupt transmission.
- The emergence of HEV cases in Northern Unity highlights the need to improve access to safe water and sanitation in the IDPs and host communities. The response will therefore require coordinated and multisectoral response involving the Ministry of Health and Water and humanitarian cluster partners (Health; WASH; and camp management).

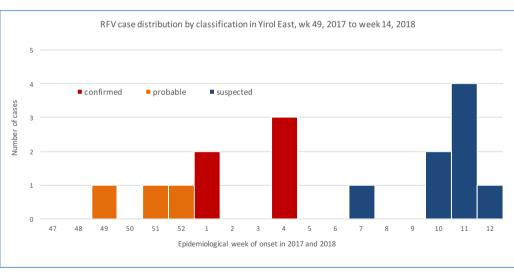
Ongoing epidemics - Epidemic description - RVF Eastern Lakes state





Organization

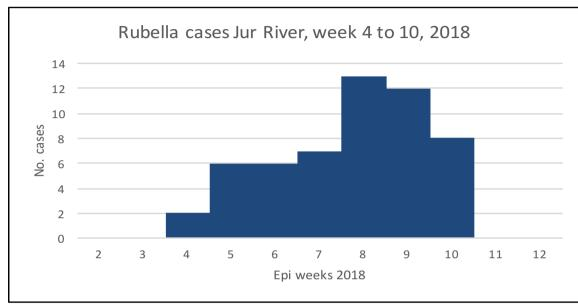
South Sudan

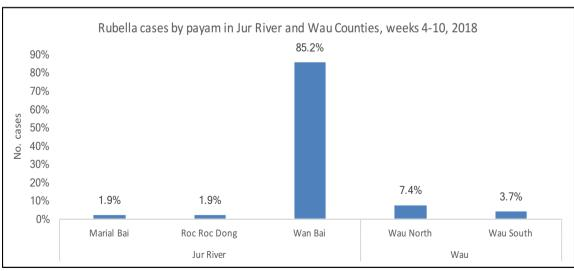


Sno.	Description	Number
1	Suspect cases	43
2	Total deaths	3
3	Confirmed cases	6
4	Probable cases	3
5	Cases pending testing	8
6	Non-cases	26
7	Cases on admission	0
8	Total human samples collected	37
9	Total animal samples collected	28
10	Positive animal cases	9

- No new suspect cases in week 15. In the period 7 December 2017 to 22 April 2018, a total of 43 suspect RVF cases were reported in Eastern Lakes.
- These were reclassified based on investigations and laboratory results, such that as of 22nd April 2018, there were a total of six (6) RVF confirmed cases, three (3) probable, and eight (8) suspect RVF cases (laboratory results are pending).
- Twenty six (26) cases were discarded as non-cases following negative laboratory results for RVF and other common causes of viral haemorrhadic tevens
- A total of nine animal samples have been confirmed serologically (3lgM and 6lgG).
- Current response entails surveillance, laboratory testing, supportive care for suspect cases, and community sensitization on hygienic animal handling

Rubella in Jur River and Wau counties

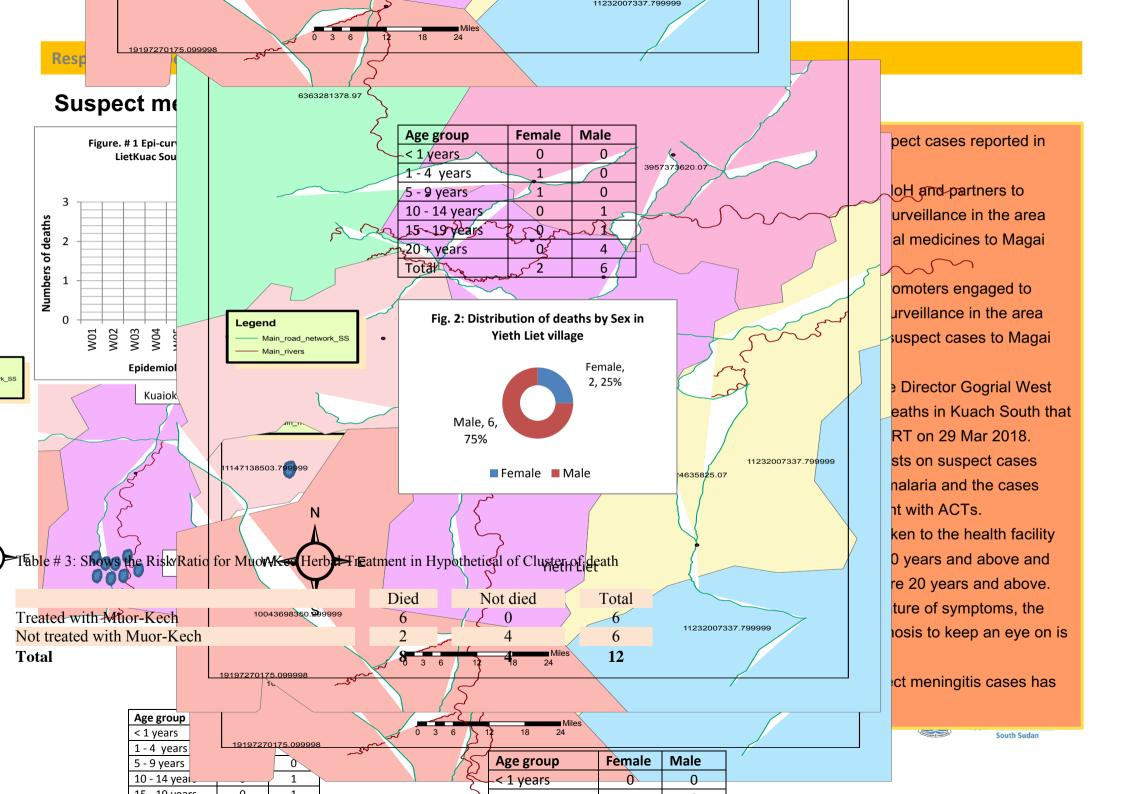




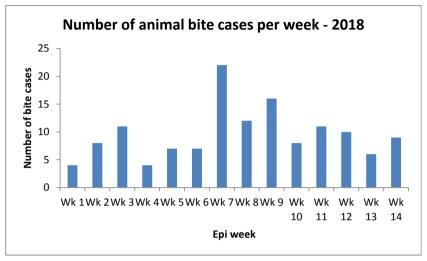
Age	Female	Male	Total cases	% Cases	Cum cases%
<1yr	1	4	5	9.3%	9.3%
1-4yrs	10	21	31	57.4%	66.7%
5-14yrs	11	7	18	33.3%	100.0%
Total cases	22	32	54	100%	

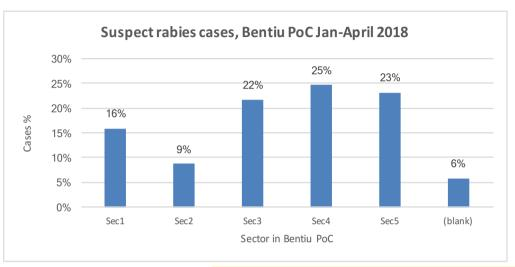
- Seven new suspect Rubella cases reported in week 15.
- At least 63 rubella cases have been reported from Jur River (57 cases) and Wau (6 cases) with no deaths
- Cases have been reported from week 4 of 2018
- Most cases were not vaccinated
- Most cases (57.4%) are aged 1 4 years
- Most cases (85.2%) are from Wan Bai payam in Jur River county
- Females constitute 41% of the cases reported
- No cases reported in females of childbearing age.
- The current response entails case identification, line listing, supportive care for suspect cases; and community mobilization for enhanced routine immunization.
- Health authorities (at health facility and CHD) and partners are advised to continue case-based surveillance with sample collection and line listing for suspect cases; provide supportive care to suspect cases; and enhance routine immunization for infants at static clinics & outreach posts.

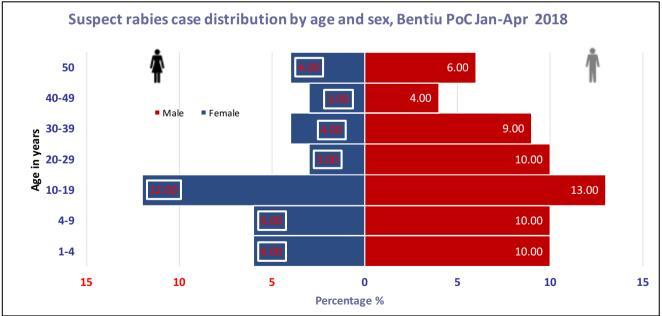




Animal bites - suspect rabies, Bentiu PoC







- During the week, 9 animal bite cases were reported in Bentiu PoC
- A cumulative of 139 animal bite cases including 2 deaths have been reported since 6 Dec 2017.
- Sectors 3,4, &5 have reported most cases and children <19yrs constitute more than 50% of the cases with males affected more than females
- Post exposure vaccination ongoing with support from MSF-H and partners.
- WHO/ health cluster have secured antirables vaccine to support the response.
- Community messaging underway via CCCM/ internews/ UNMISS broadcast
- Discussions underway on the feasibility of curling stray dogs

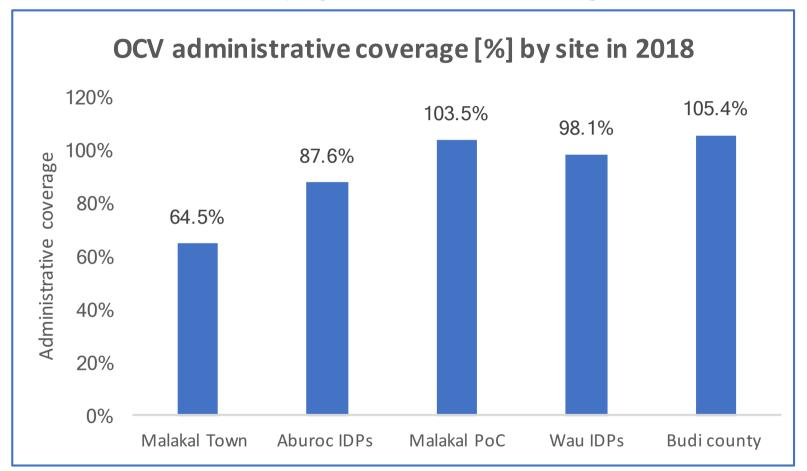
Cholera preparedness and preventive activities - Oral cholera vaccine campaigns - 2018

Site		Target population	1st round doses	2nd round doses	Total doses	1st Round dates	2nd Round dates	Partners
Aburoc	11,640	11,291		11,550	11,550	20-22May2017	Jan 17- 20 2018	MoH, WHO, Unicef, MSF-E
Malakal Town	20,000	19,200		22,200	22,200	18-24Mar2017	Jan 5 - 9 2018	MoH, WHO, Unicef, MSF-E
Juba	214,887			206,292	206,292	9Sep - 24Nov 2017	Apr 24-28 2018	MoH, WHO, Unicef, MSF-France & Spain
Malakal PoC	24,424	23,691	34,291	34,291	68,582	19-23March 2018	Apr 17-21 2018	MoH, WHO, Unicef, IOM
Wau IDPs	40,499	39,284	56,860	56,860	113,720	19-23March 2018	Apr 17-21 2018	MoH, WHO, Unicef, IOM
Torit	160,000	155,200	155,200	155,200	310,400	TBD	TBD	MoH, WHO, Unicef, SCI, CARE
Yirol East & West	268,446	260,393	260,392	260,392	520,784	TBD	TBD	MoH, WHO, Unicef, LiveWell
Lankien	65,000	63,050	63,050	63,050	126,100	TBD	TBD	MoH, WHO, Unicef, MSF-H
Panyijiar	76,000	73,720	75,000	75,000	150,000	TBD	TBD	MoH, WHO, Unicef, IRC
Totals	880,896	854,469	644,793	884,835	1,529,628			

- Cholera prevention and response activities are already underway to mitigate the risk of cholera outbreaks in cholera transmission hotspots
- These efforts are critical now at the rain season is starting for the states in the Southern parts of the country.
- The use of oral cholera vaccines alongside WASH and other interventions is critical to these efforts
- Preventive vaccine campaigns (with oral cholera vaccines) for the first half of 2018 are listed in the table
- A additional 113,800 doses of oral cholera vaccines requested from GTFCC arrived in the country on 18/04/2018.
- GTFCC secured support from GAVI for a consultant that is in the country to finalize the cholera prevention and response plan for South Sudan

- Oral cholera vaccine campaigns completed in 2018 include:
 - Malakal Town (2nd round)
 - Aburoc IDPs (2nd round)
 - Malakal PoC (1st & 2nd round)
 - Wau PoC+IDPs (1st & 2nd round)
- Upcoming campaigns for 2018
 - Juba Town (2nd round)
 - Torit (1st round)
 - Yirol East and Yirol West (1st round)
 - Lankien, Akobo, Pieri & Karam (1st round)

Oral cholera vaccine campaigns administrative coverage - 2018



	Site	Target	Coverage	Coverage%	
1	Malakal Town	19,200	12,393	64.5%	
2	Aburoc IDPs	9,683	8,484	87.6%	
3	Malakal PoC	23,447	24,277	103.5%	
4	Wau IDPs	37,048	36337	98.1%	
5	Budi county	89,377	94,218	105.4%	
	Total	178,755	175,709	98.3%	

- The following OCV campaigns have been completed in 2018:
 - Malakal Town (2nd round)
 - Aburoc IDPs (2nd round)
 - Budi county (2nd round)
 - Malakal PoC (1st & 2nd round) 2nd round data pending
 - Wau PoC+IDPs (1st & 2nd round) 2nd round data pending

Response | Suspect outbreaks being investigated

Date of report	Disease suspected	Number cases (deaths)	County	Payam	Status of investigations
13Mar18	Meningitis	16 (00)	Duk	Ayueldit	On 12 Mar 2018; a 3 year old male from Buongjok area, Ayueldit payam was admitted to Padiet PHCC. The health partner SMC requested for guidance on managing the case and the WHO Bor team shared the meningitis case management guidelines. Surveillance has been stepped up but no additional cases have been identified.
17Feb18	Meningitis	173 (31)	Torit	lyire and Imurok	After rumors of strange illness in lyire, several RRT verification and response missions have been undertaken since 20Feb18. Torit county surpassed in the alert and epidemic thresholds in week 7 and week 9 respectively. Conclusive laboratory confirmation underway. Overall coordination, case surveillance, line listing, and investigation are ongoing. Transmission declined after week 9 with the weekly attack rate falling below the alert and epidemic threshold in week 11, 12, 13, 14, & 15.
10Mar18	Meningitis	3 (0)	Cueibet		Since 10 Mar 2018, at least three suspect meningitis cases have been reported by CUAMM in Cueibet hospital. However, no samples were collected.
02Feb2018	Meningitis	13 (0)	Aweil South (5cases) Aweil East (4 cases) Aweil West (2 cases) Aweil Town (2 cases)	Aweil hospital	Since 2Feb2018, at least 13 suspect cases have been admitted in Aweil hospital. Of the 5 susp. Cases from Aweil South, one tested positive for Gram positive diplococci; one case from Aweil East was positive for <i>Streptococcus pneumoniae</i> by rapid pastorex; & one case from Aweil East was also positive for <i>Streptococcus pneumoniae</i> by rapid pastorex. All admitted to Aweil hospital with average age of 5.9 years (range 6months to 12 years); 7 (58%) female.
06Jan18	Meningitis	02 (00)	Abyei and Twic	Rumkor and Pan- nyok	The two suspect cases were treated in Agok hospital on 4 Jan and 29 Jan respectively with initial diagnoses of severe malaria but final diagnosis was bacterial meningitis. Rapid pastorex testing sample from the second suspect case from Twic county was positive for <i>Streptococcus pneumoniae</i> .
14Feb18	meningitis	14(03)	Wau (Jur River)	Udici, Roc Roc Dong	Since 14 Feb; seven suspect meningitis cases have been reported from Wau & Jur River counties. A suspect case involving a 45 year old male from Jur River was admitted in Comboni hospital on 28 Feb 18. PCR testing was positive for <i>Streptococcus pneumoniae</i> . One suspect case reported in wk 15.

Response| Suspect outbreaks being investigated

Date of report	Disease suspected	Number cases (deaths)	County	Payam	Status of investigations
16Mar2018	Measles	08(01)	Mayom	Riak & Lol Maroal	Suspect measles cased reported from Riak payam in Nyebola village since 9 Mar 2018. Four samples were obtained by MSF-CH for testing. Three of the four samples tested were positive for rubella IgM.
16Feb18	Health effects of petroleum drilling	Unspecified	Pariang	Pariang	A newswire indicates the Mayor of Pariang in Ruweng State has appealed to the Ministry of Health to establish some health conditions affecting people in the oil producing area. bit.ly/2EIndTP #SouthSudan. Initial verification details to follow
31Mar2018	Suspect meningitis /malaria	12(08)	Gogrial West	Kuach South	On 28 th Mar 2018; the Director Gogrial West reported community deaths in Kuach South that were verified by the RRT on 29 Mar 2018. The clinical and lab tests on suspect cases were consistent with malaria and the cases responded to treatment with ACTs. All the deaths were 10 years and above and 50% of the deaths were 20 years and above. Given the dramatic nature of symptoms, the other differential diagnosis to keep an eye on is epidemic meningitis. No new cases reported in weeks 14 and 15.
12/Apr/18	pertussis	11(00)	Fangak	Bei	Suspect pertussis cases have been reported by Mandeang PHCU in Fangak county. At least 11 suspect cases have been reported from Bei paysm. The responds instituted by the partner CMA - entails treatment of cases and prophylaxis to close contacts and enhancing routine immunization for the infants.



For more help and support, please contact:

Dr. Pinyi Nyimol Mawien Director General Preventive Health Services Ministry of Health Republic of South Sudan Telephone: +211 955 604 020

Dr. Mathew Tut Moses
Director Emergency Preparedness and Response
(EPR)
Ministry of Health
Republic of South Sudan
Telephone: +211 955 295 257

Notes

WHO and the Ministry of Health gratefully acknowledge health cluster and health pooled fund (HPF)

partners who have reported the data used in this bulletin. We would also like to thank ECHO and USAID for providing financial support.

The data has been collected with support from the EWARS project. This is an initiative to strengthen early warning, alert and response in emergencies. It includes an online, desktop and mobile application that can be rapidly configured and deployed in the field. It is designed with frontline users in mind, and built to work in difficult and remote operating environments. This bulletin has been automatically published from the EWARS application.

More information can be found at http://ewarsproject.org







