South Sudan

Integrated Disease Surveillance and Response (IDSR)

Epidemiological Update W29 2018 (Jul16- Jul22)





- Completeness for IDSR reporting at county level was 83%. Completeness for EWARS reporting from IDP sites was 80%.
- A total of 16 alerts were reported, of which 94% have been verified. 1 alerts was risk assessed & 0 required a response.
- New alert involving two deaths with acute jaundice (suspect HEV) reported from Leer TPA.
- New outbreak involving three Guinea worm cases worm confirmed in Western Lakes state.
- There was no new suspect Rift Valley Fever (RVF) case reported from Yirol East in week 28. A total of 58 suspect human cases including 6 confirmed; 3 probable; 48 non-cases; and 01 pending classification (with no definitive lab. test results) have been reported. Nine confirmed animal cases (cattle).
- Suspect rabies cases continue to be reported in Bentiu PoC, Abyei town, and Aweil town. Efforts underway to optimize response through case management, vaccination, community engagement, and curling of stray dogs.
- Hepatitis E continues in Bentiu PoC where a total of 129 suspect cases (15 confirmed by PCR). Current response entails surveillance, case follow up, WASH and discouraging communities from using stagnant water for domestic and recreational purposes.



Table 1 | IDSR surveillance performance indicators by county (W29 2018)

Hub	Reporting		Performance (W29 2018)	Performance (0	Performance (Cumulative 2018)		
	# counties	# reports received	Completeness	Timeliness	Completeness	Timeliness		
Aweil	5	5	100%	100%	88%	88%		
Bentiu	9	7	78%	78%	69%	52%		
Bor	11	9	82%	82%	50%	46%		
Juba	6	6	100%	100%	83%	69%		
Kwajok	7	7	100%	100%	100%	92%		
Malakal	13	5	38%	38%	43%	19%		
Rumbek	8	8	100%	100%	100%	94%		
Torit	8	7	88%	88%	97%	73%		
Wau	3	2	67%	67%	90%	71%		
Yambio	10	10	100%	100%	99%	99%		
South Sudan	80	66	83%	83%	78%	83%		

- Completeness for IDSR reporting at county level was 83% in week 29 and cumulatively at 78% for 2018
- Timeliness for IDSR reporting at county level was 83% in week 29 and cumulatively at 83% for 2018





Surveillance | Trend in IDSR completeness

Figure 1 | Trend in IDSR completeness over time1

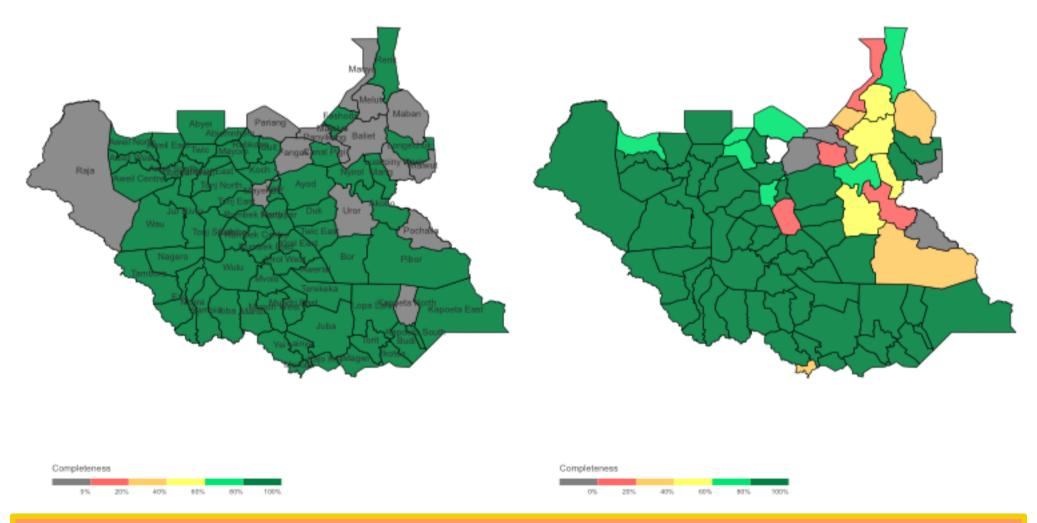


The graph shows completeness for weekly reporting at county level. The national average currently stands at **78%**.



Map 1a | Map of IDSR completeness by county (W29 2018)

Map 1b | Map of IDSR completeness by county (2018)



- Counties that submitted IDSR reports in W29 are shown in green in map 1a
- Counties that did not submit IDSR reports in W29 are shown in grey in map 1a

Table 4 | EWARS surveillance performance indicators by partner (W29 2018)

Partner	Performanc	е	Reporting (W2	9 2018)	Reporting (Cur	Reporting (Cumulative 2018)		
	# sites	# reports received	Completeness	Timeliness	Completeness	Timeliness		
CMD	1	1	100%	100%	100%	100%		
GOAL	2	2	100%	100%	100%	90%		
HLSS	1	1	100%	100%	100%	100%		
IMA	5	5	100%	100%	77%	74%		
IMC	6	6	100%	100%	95%	94%		
IOM	12	9	75%	75%	74%	74%		
IRC	1	1	100%	100%	100%	97%		
Medair	2	2	100%	100%	100%	97%		
MSF-E	2	0	0%	0%	86%	69%		
MSF-H	2	2	100%	100%	74%	50%		
SMC	5	5	100%	100%	72%	72%		
UNIDO	1	1	100%	100%	103%	103%		
UNKEA	2	2	100%	100%	90%	86%		
World Relief	1	1	100%	100%	97%	83%		
Total	49	39	80%	80%	75%	72%		

Timeliness and completeness for EWARN/IDP reporting stands at 80% for week 29, while cumulatively completeness and timeliness are 75% and 72% respectively for 2018





Table 7 | Alert performance indicators by Hub

Няв	₩29		€umulative	(2018)
	# alerts	% ¥8Ĥ .	# alerts	% ∀8Fif:
Aweil	2	100%	31	97%
Bentiu	5	100%	58	69%
Bor	0	0%	41	54%
Juba	0	0%	62	63%
Kwajok	3	100%	34	97%
Malakal	1	0%	45	58%
Rumbek	2	100%	39	69%
Torit	0	0%	42	81%
Wau	1	100%	22	50%
Yambio	2	100%	73	53%
South Sudan	16	94%	447	67%

Table 8 Summary of key alert indicators

₩39	Eumul	ative (2 018)
16	447	Total alerts raised
94%	67%	% verified
0%	0%	% auto-discarded
6%	4%	% risk assessed
0%	2%	% requiring a response

A total of 16 alerts were reported in week 29 with 94% of the alerts in week 29 being verified; 6% were risk assessed and 0% required a response.





Alert | Event risk assessment

Table 9 | Alert performance indicators by event

Event	W29		Cumulative (2018)				
	# alerts	% verif.	# alerts	% verif.			
Indicator-based	d surveillance						
Malaria	6	83%	87	57%			
AWD	3	100%	176	63%			
Bloody Diarr.	2	100%	107	51%			
Measles	2	100%	84	76%			
Meningitis	0	0%	0	0%			
Cholera	0	0%	6	100%			
Yellow Fever	0	0%	4	75%			
Guinea Worm	1	100%	17	88%			
AFP	1	100%	48	93%			
VHF	0	0%	1	100%			
Neo. tetanus	1	100%	5	60%			
Event-based su	ırveillance						
EBS total	0	0%	26	69%			

Table 10 | Event risk assessment

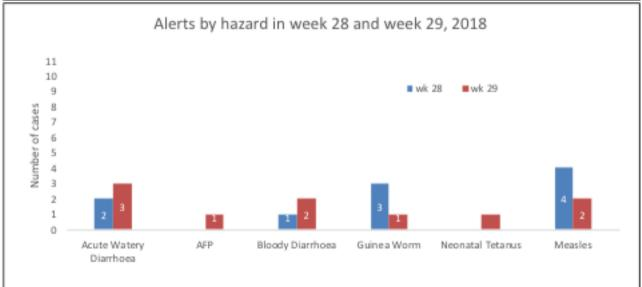
W29	Cumul	ative (2018)					
1	8	Low risk					
2	2	Medium risk					
0	3	High risk					
0	1	Very high risk					

 During the week, malaria and acute watery diarrhoea were the most frequent infectious hazards reported.

8

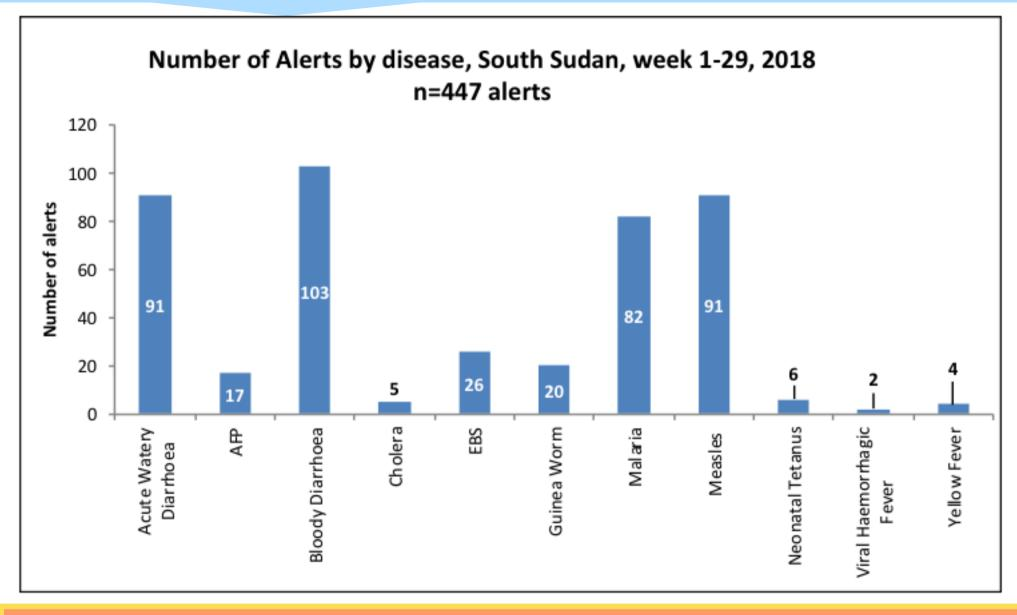
Alert by disease and county in W29 2018

County	Acute Watery Diarrhoea	AFP	Bloody Diarrhoea		Neonatal Tetanus	Measles	Malaria	Total Alerts
Abyei							1	1
Fashoda							1	1
Gogrial West	1		1					2
Guit	1		1				1	3
Koch							1	1
Mvolo	1							1
Rubkona						1		1
Rumbek North				1				1
Wau							1	1
Yambio							1	1
Yirol East						1		1
Aweil South		1			1			2
Total Alerts	3	1	2	1	1	2	6	16



- During week 29, a total of 16 alerts were reported thru EWARS
- Malaria, AWD, bloody diarrhea, & measles were the most common alerts
- In Yirol East; 3 new suspect measles cases reported with a total of 8 suspect cases since week 25
- In Bentiu PoC, 3 suspect measles cases reported with total of cases 11 (55% in Sector 5; 73% aged ≥5 yrs)
- A suspect measles case was reported and investigated in Aweil Center
- A suspect Guinea worm case was reported and investigated in Rumbek North



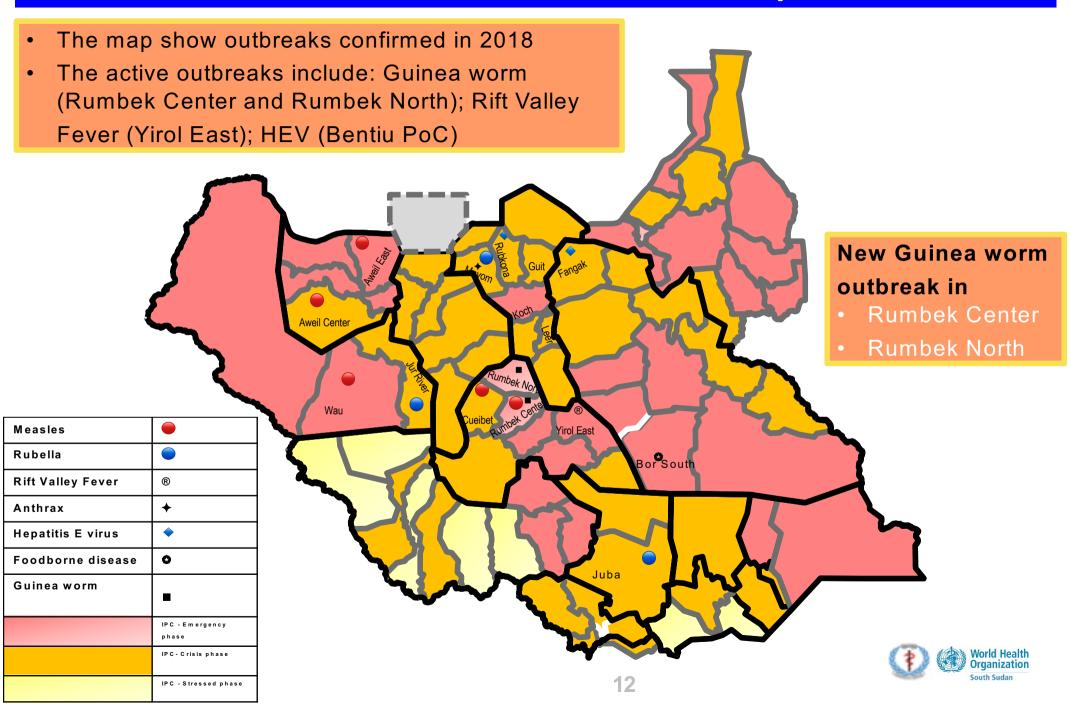


The Figure shows the cumulative number of alerts triggered in 2018 by hazard.

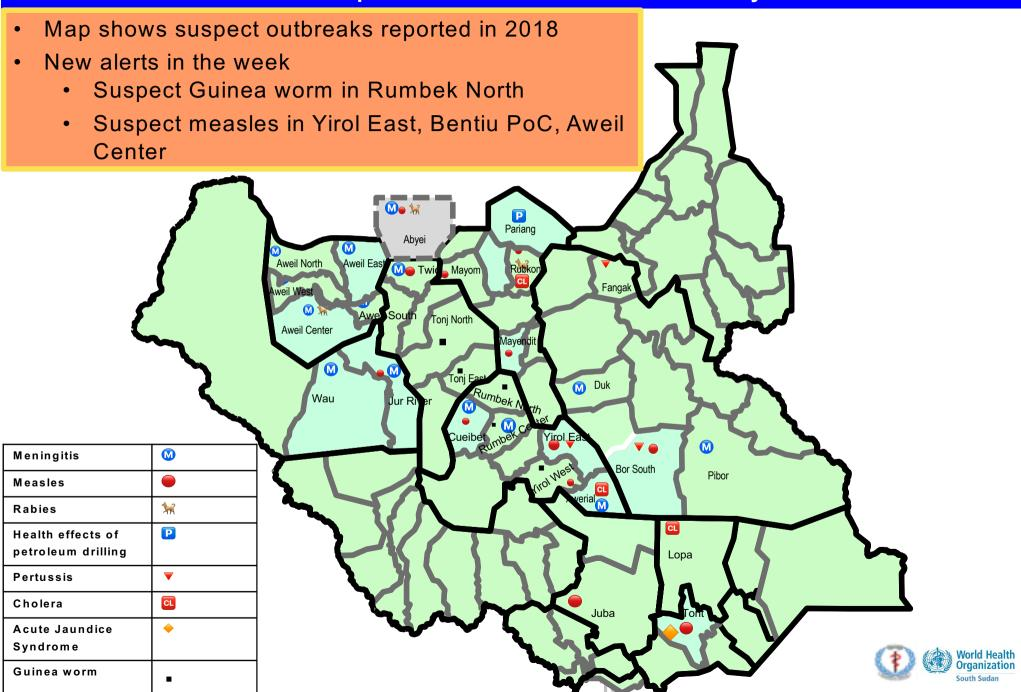
			RISK		Total
County	OUTCOME	RISK ASSESSED	CHARACTERISED	VERIFICATION	Alerts
Acute Watery Diarrhoea	1			90	91
AFP		1		16	17
Bloody Diarrhoea	1			102	103
Cholera	1			1	2
EBS		3		23	26
Guinea Worm	2			18	20
Neonatal Tetanus	3			3	6
Viral Haemorrhagic Fever				2	2
Yellow Fever				4	4
Measles	5	6		80	91
Cholera				3	3
Malaria	2	3	1	76	82
Total Alerts	15	13	1	418	447

- The Figures show the cumulative alerts by risk assessment state in 2018
- Of the 447 alerts reported in 2018; a total of 418 alerts have been verified; 13 alerts underwent risk assessment; and 15 alerts have a documented outcome

Confirmed Outbreaks South Sudan – 29 July 2018




Suspect Outbreaks South Sudan – 29 July 2018



		Date first	New cases since	Cumulative		Interven	tions	
Aetiologic agent	Location (county)	reported	last bulletin	cases to date (attack rate %)	Case management	Vaccination	Health promotion	WASH
New epidemics								
Guinea worm	Rumbek Center & Rumbek North	27/05/2018	3	3 (0.001)	Yes	N/A	Yes	Yes
Ongoing epidemics								
RVF	Yirol East	28/12/2017	0	58 (0.054)	Yes	N/A	Yes	N/A
Hepatitis E	Bentiu PoC	03/01/2018	0	129 (0.11)	Yes	No	Yes	Yes
Rabies probable	Bentiu PoC	06/12/2017	4	270 (0.231)	Yes	Yes	Yes	N/A
Controlled epidemic	is .							
Measles	Rumbek Center	13/05/2018	0	40 (0.017)	Yes	Yes	Yes	N/A
Measles	Wau PoC AA	04/04/2018	0	1 (0.0025)	Yes	No	Yes	N/A
Hepatitis E	Old Fangak	15/02/2018	0	01 (0.001)	Yes	No	Yes	Yes
Rubella	Jur River	14/02/2018	0	76 (0.039)	Yes	No	Yes	N/A
Rubella	Juba	26/02/2018	0	22 (0.0037)	Yes	No	Yes	N/A
Rubella	Mayom	22/02/2018	0	08 (0.004)	Yes	No	Yes	N/A
Measles	Aweil Center	6/Jan/2018	0	22 (0.021)	Yes	Yes	Yes	N/A
Measles	Cueibet	14/10/2017	0	20 (0.012)	Yes	Yes	Yes	N/A
Measles	Aweil East	05/02/2018	0	31 (0.006)	Yes	Yes	Yes	N/A
Foodborne	Bor South	18/02/2018	0	434 (29)	Yes	Yes	Yes	Yes
Cut. Anthrax	Mayom	27/01/2018	0	2 (0.001)	Yes	No	Yes	N/A
Meningitis	Torit	17/01/2018	0	173 (0.107)	Yes	No	Yes	N/A

- This week, a new Guinea worm outbreak was declared in Rumbek North & Rumbek Center
- The other ongoing and controlled outbreaks in 2018 are shown in the table

Confirmed Guinea worm - Rumbek Center & Rumbek North, Western Lakes state



Confirmed Guinea worm cases by state hub, Jan 2006- Jul 2018

State hub	2006	2007	2008	2009	2010	2011	2012	2013	2014	2015	2016	2017	2018
Central Equatoria	290	210	376	275	45	12	0	0	0	0	0	0	0
Eastern Equatoria	13835	3127	1350	675	667	775	452	85	58	1	0	0	0
Western Equatoria	0	0	2	19	0	0	0	0	0	0	0	0	0
Lakes	659	396	467	494	270	59	7	9	12	2	0	0	3
Warrap	2942	930	1157	1193	675	116	37	4	0	1	2	0	0
Jonglei	1922	857	88	9	26	62	24	14	0	0	0	0	0
Western Bahr el Ghazal	197	162	160	62	15	4	1	0	0	1	4	0	0
Northern Bahr el Ghazal	727	129	18	6	0	0	0	1	0	0	0	0	0
Unity	0	0	0	0	0	0	0	0	0	0	0	0	0
Upper Nile	9	4	0	0	0	0	0	0	0	0	0	0	0
Total	20581	5815	3618	2733	1698	1028	521	113	70	5	6	0	3

SSGWEP - South Sudan Guinea worm eradication program; GW - Guinea worm

- The SSGWEP was established in 2006 with 20,581 cases being reported the same year but consistent case declines were reported with no cases in 2017
- Western Lakes state comprises of the former Wulu, Rumbek Center, Rumbek East, and Rumbek North counties in former Lakes state
- Western Lakes state has a village surveillance system since the SSGWEP started in 2006 with confirmed Guinea worm cases declining from 135 out of 20,581 cases countrywide to 14 cases in 2009, the year the last indigenous cases were reported in Western Lakes. The 2010 case was imported and the 2014 case originated from Wulu county
- From 2015-2017; Western Lakes reported no confirmed GW cases however, three GW cases were confirmed in 2018. The source of these three new cases is still being investigated
- Two of the 2018 cases originate from Rumbek Center while the third is from Rumbek North. They are all from the cattle camps and are uncontained.
- The affected cattle camp populations of the Pakam and Rup communities have in the past several years been engaged in communal violence which had hindered the work of the SSGWEP. The ongoing disarmament of civilians has created the necessary environment for the SSGWEP to reach all the cattle camps inhabited by these communities.
- The current investigations entail detailed investigations into the 3 cases to map their close contacts (in search for additional cases), open water sources visited after the worms emerged; abating all the open water sources in the outbreak area; improving access to safe water; public awareness through the cash reward campaign;

and countrywide surveillance to detect additional cases.

Acute Jaundice Syndrome (AJS) [suspect Hepatitis E, Leer TPA

Descriptive case series

- On 25 July 2018 two AJS (suspect HEV) deaths were reported in Leer TPA by UNIDO, the implementing health cluster partner.
- The presenting complaints included fever, fatigue, loss of appetite, nausea, vomiting, abdominal pain, jaundice, and dark urine.
- The first case was 29-year old pregnant mother brought to the clinic on 13/07/2018, the clinician suspected malaria but RDT was negative, she was then treated clinically on malaria, unfortunately she died on 14/07/2018.
- The second case was 8-year old girl brought to the clinic on 25/07/2018 with the above signs and symptoms, she was admitted with suspected malaria, but RDT was also negative, unfortunately she died 26/07/2018.
- The girl was recently from Bentiu PoC and the woman was from Koch County thus no one knows whether she visited Bentiu PoC sometime this year.
- Serum samples were not collected from the two cases.

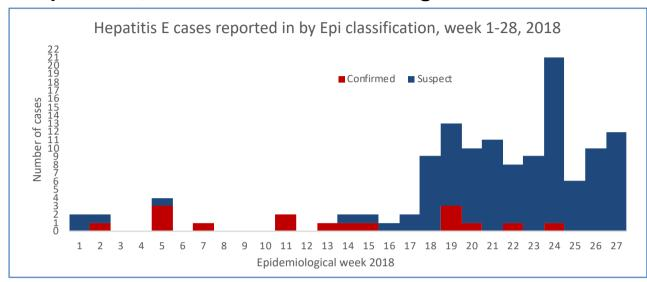
Response actions to date

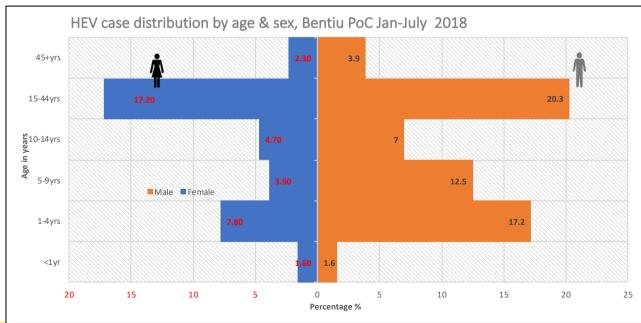
- 1. UNIDO is the health implementing partner that is providing health services and currently leading case surveillance and clinical care.
- 2. Active surveillance initiated in the health facility and community using the AJS case definitions
- 3. WHO has shared the HEV case investigation guidelines (case form, line list, serum collection and transportation)
- 4. The WHO protocol for HEV case triage and supportive care has been shared.
- 5. Concern Worldwide has connected a borehole with a pipeline system to the Leer TPA with a total of 12 taps and a 30m³ bladder tank. Concern Worldwide has also conducted capacity building on some local staff on operation and maintenance of the system.
- 6. UNIDO who are based at the TPA site are supporting hygiene promotion and sanitation activities.
- 7. Plans underway to conduct case investigations and collect serum samples from subsequent suspect AJS cases.
- 8. The state hub and Juba have been alerted to provide technical and logistical support
- 9. Further updates to follow.





Hepatitis E, Bentiu PoC and Old Fangak

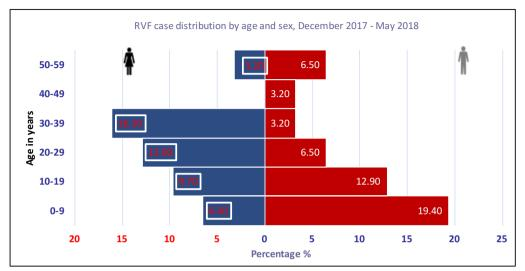


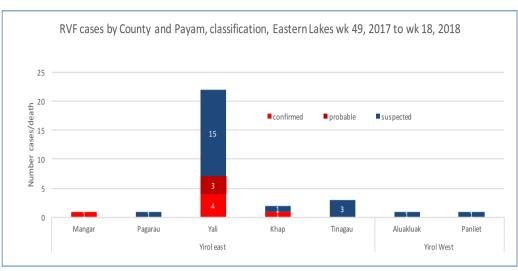


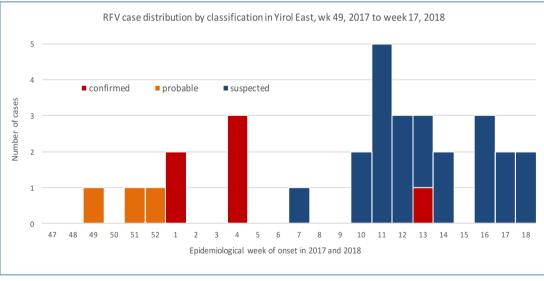
- At least 129 suspect cases of Hepatitis E (HEV)
 have been reported in 2018. Of the 129 suspect
 cases, a total of 16 cases have been PCR
 confirmed as HEV (15 in Bentiu PoC & 1 in Old
 Fangak). No new cases identified after active
 follow up in Fangak. Only 5 HEV cases have
 been admitted.
- At least 45% of the cases are 1-9 years of age; and 66% being male. Among the females, most cases have been reported in those aged 15-44 yrs (who are at risk of adverse outcomes if infected in the 3rd trimester of pregnancy).
- Use of stagnant water for domestic or recreation purposes likely to be source of infection communities are being educated on the risk and draining the water is being discussed
- Unicef has shared key HEV messages for radio programs on [Kondial FM & Bentiu FM] and community sensitizations.
- Case identification and follow up is ongoing and WASH risk assessment has been planned.



Ongoing epidemics - Epidemic description - RVF Eastern Lakes state



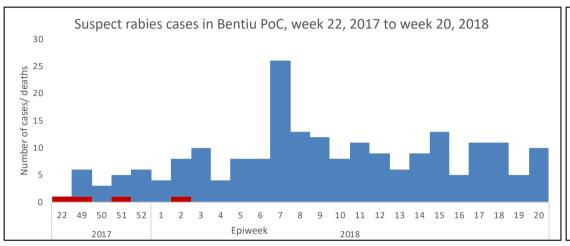


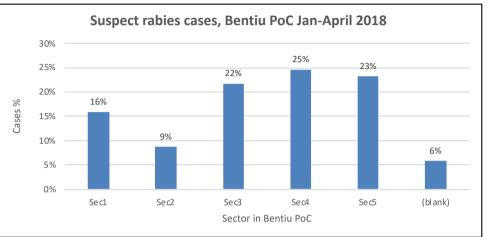


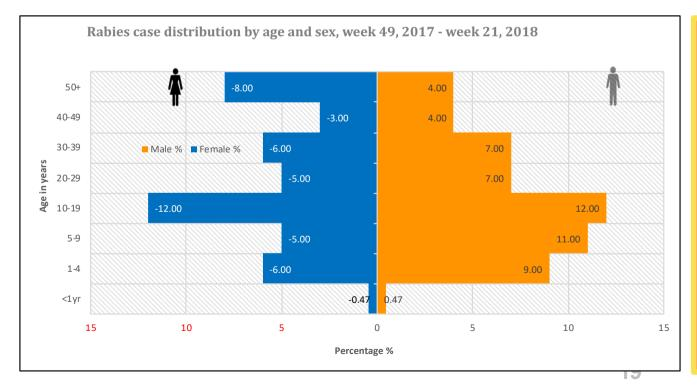
Sno.	Description	Number
1	Suspect cases	58
2	Total deaths	4
3	Confirmed cases	6
4	Probable cases	3
5	Cases pending testing	01
6	Non-cases	48
7	Cases on admission	01
8	Total human samples collected	39
9	Total animal samples collected	28
10	Positive animal cases	9

- No new suspect RVF case reported from Yirol East in week 29.
- In the period 7 December 2017 to 22 July 2018, a total of 58 suspect RVF cases were reported in Eastern Lakes.
- These were reclassified based on investigations and laboratory results, such that as of 22nd July 2018, there were a total of six (6) RVF confirmed cases, three (3) probable, and 01 suspect RVF cases (either no samples collected or samples collected and test results are pending).
- Forty eight (48) cases were discarded as non-cases following negative laboratory results for RVF and other common causes of viral haemorrhagic fever Organization
- A total of nine animal samples have been confirmed serologically (3IgM and 6IgG).
- Current response entails surveillance, laboratory testing, supportive care for suspect cases, and community sensitization on hygienic animal handling

Animal bites - suspect rabies, Bentiu PoC

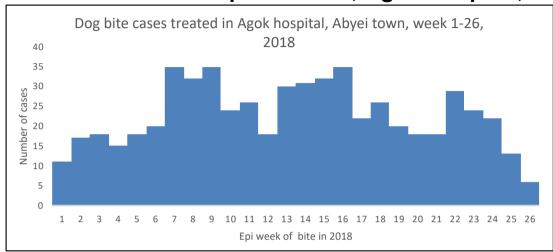


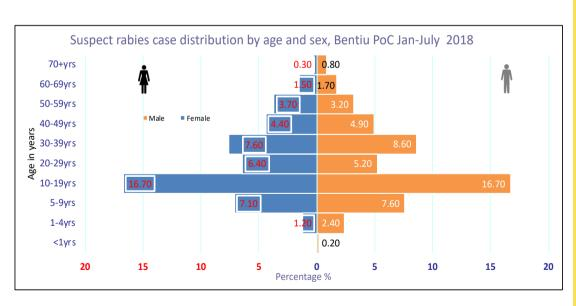


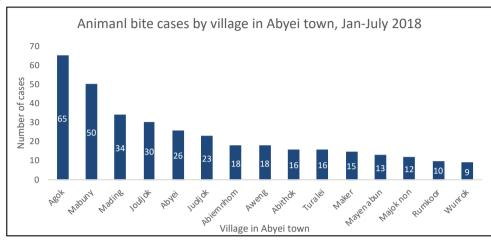


- During week 29, a total of 4 animal bite cases were reported and treated in Bentiu PoC
- A cumulative of 270 animal bite cases including 4 deaths have been reported since 6 Dec 2017.
- Sectors 3,4, &5 have reported most cases and children
 <19yrs constitute more than 56% of the cases with
 males affected more than females
- Post exposure vaccination ongoing with support from MSF-H and partners.
- WHO/ health cluster have secured antirables vaccine to support the response.
- Community messaging underway via CCCM/ internews/ UNMISS broadcast
- Dog curling underway by VSF

Animal bites - suspect rabies, Agok hospital, Abyei Town

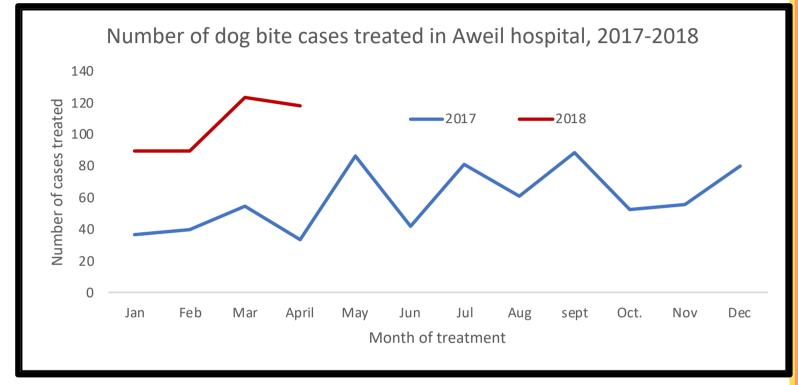






- An increase in dog bite (suspect rabies) cases continues to be reported from Agok hospital in Abyei.
- An exponential increase in suspect rabies cases has been reported in 2018 when compared to the previous years with a total of 595 cases reported in 2018 (week 1-26);
- Most bites reported in persons aged 10-19 years and there are no significant risk difference by sex (gender)
- Current response entails surveillance case detection and line listing and post exposure prophylaxis with rabies vaccine.
- At a joint response meeting held in Abyei Town involving MSF and FAO on 7th June 2018.
- Follow up meetings planed to mobilize resources required for a comprehensive response

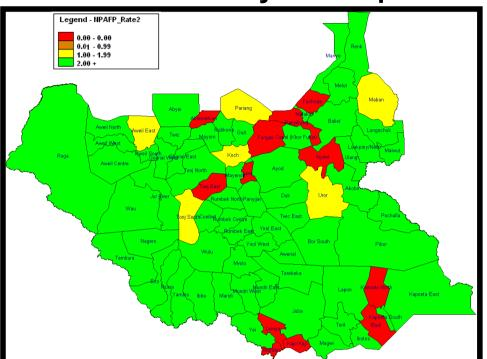
Animal bites - suspect rabies, Aweil hospital, Aweil Town



Year	Jan	Feb	Mar	April	May	Jun	Jul	Aug	sept	Oct.	Nov	Dec	Total
2017	37	40	55	34	86	42	81	61	88	53	56	80	713
2018	89	90	123	118									420

- Reports from Aweil
 continue to show that
 dog bite cases remain a
 major public health
 concern
- The data shown here is obtained from Aweil hospital pediatrics outpatients department as a proxy of the suspect rabies burden in the state.
- In 2017; limited dog vaccination was undertaken in UNMISS camp, Aweil.
- highlight the need for a comprehensive response that includes post exposure vaccination; community mobilization and education to minimize the risk of dog bites; dog vaccination; and curling of stray dogs in the town.

Acute Flaccid Paralysis - suspect Polio



	2017-2018*	SUIVII	VIAK	r by	Sta	ites	(USIr	ig Ni	D fig	ures	tor	popı	ilatic	on es	tıma	ites)		
		n <15		Cases	Week	Polio cases		Pending		Rate	Stool Adequacy		Lab indi (Pending lab ca NPEV					
Sta	ate Hubs	Population years	Cumulative Cases	Non-Polio	Cases of the	Polio Compatible		Pending Lab/CLT	Pending Lab/ITD		F.	Specimens (#)	ate	Stool adequacy	Number	Percent	Number	Percent
	CENTRAL EQUATORIA HUB	737148	13	12	0	0	0	0	0	1	3.5	13	11	85%	0	0%	0	0%
	EASTERN EQUATORIA HUB	674008	22	21	0	0	0	1	0	0	6.5	22	22	100%	2	9%	2	11%
	JONGLEI HUB	982693	27	17	4	0	0	8	0	2	5.5	27	21	78%	2	9%	1	8%
	LAKES HUB	791864	28	23	1	0	0	5	0	0	7.1	28	28	100%	0	0%	0	0%
*	NORTHERN BAHR EL GHAZAL HUB	987309	25	20	4	0	0	5	0	0	5.1	25	22	88%	3	14%	3	15%
7	UNITY HUB	864151	21	12	3	0	0	4	0	5	4.9	21	16	76%	2	11%	1	7%
20	UPPER NILE HUB	895541	31	18	1	0	0	4	0	9	6.9	31	17	55%	4	13%	3	14%
"	WARRAP HUB	1456973	28	23	1	0	0	3	0	2	3.8	28	26	93%	3	11%	0	0%
	WESTERN BAHR EL GHAZAL HUB	316372	10	7	0	0	0	2	0	1	6.3	10	7	70%	1	10%	0	0%
	WESTERN EQUATORIA HUB	516397	23	19	0	0	0	3	0	1	8.9	23	21	91%	2	9%	2	11%
	SOUTH SUDAN	8222455	228	172	14	0	0	35	0	21	5.6	228	191	84%	19	9%	12	7%

In week 26, 2018, Fourteen (14) new AFP cases were reported from Lakes, Northern Bahr el Ghazal, Upper Nile, Unity, Jonglei, and Warrap hubs. This brings the cumulative total for 2018 to 228 AFP cases.

The annualized non-Polio AFP (NPAFP) rate (cases per 100,000 population children 0-14 years) in 2018 is 5.6 per 100,000 population of children 0-14 years (target ≥2 per 100,000 children 0-14 years).

Stool adequacy was 84% in 2018, a rate that is higher than the target of ≥80%

Environmental surveillance ongoing since May 2017; with 23 samples testing positive for non-polio enterovirus (NPEV) in 2017 and Twenty four (24) NPEV positive sample in 2018.

Source: South Sudan Weekly AFP Bulletin

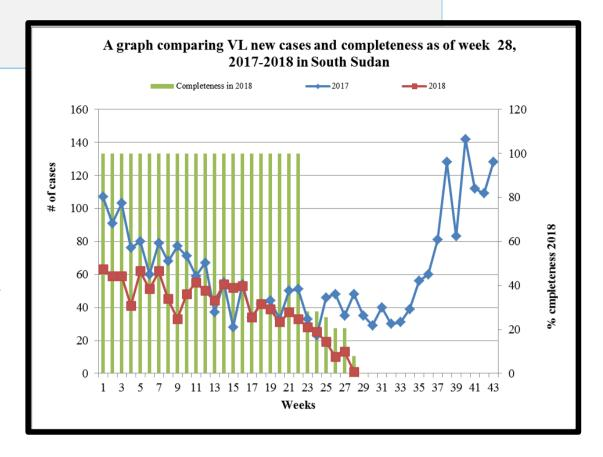
Visceral Leishmaniasis | Kala-azar

Kala-azar is endemic in Upper Nile, Unity, Jonglei, & Kapoeta. Response interventions have been complicated by insecurity, population displacement, poor living conditions, increasing food insecurity, closure of treatment facilities; and low treatment completion rates.

In week 29, four health facilities reported but there were no new cases or deaths.

Since the beginning of 2018, a total of **1,510** cases including **39** deaths (CFR **2.6%)**; **34 (2.3%)** defaulters; **1,146 (75.9%)** new cases; **76(5.0%)** PKDL; and **288(19.1%)** relapses - all reported from **39** treatment centers.

In the corresponding period of 2017, a total of **2,023** cases including **35 deaths** (CFR **1.7%)** and **62(3.1%) defaulters** were reported from 21 treatment centers.



South Sudar

The majority of cases in 2018 have been reported from Lankien (805), Kurwai (149), Old Fangak (94), Walgak (65), Ulang (54), Malakal IDP (54), Narus (57), Pieri (38), KCH (28), Pagil (40), Doma (15), KMH (15), Bentiu (20) and Adong (13).

The most affected groups include, males [741 cases (49.1%)], those aged ≥15years and above [660 cases (43.7%)] and 5 - 14years [600(43.7%). A total of 235 cases (15.6%)] occurred in children <5years.

Low reporting rates currently impede meaningful trend interpretations however the major concern currently is seen from the high relapse rates; suggesting the need to improve treatment compliance through regular availability of testing and treatment kits and provision of food rations for cases on treatment.

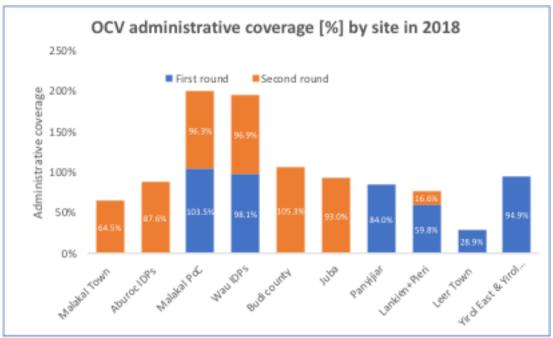
Cholera preparedness and preventive activities - Oral cholera vaccine campaigns - 2018

Site	Total population	Target populatio n		2nd round doses	Total doses	1st Round dates	2nd Round dates	Partners
Aburoc	11,640	11,291		11,550	11,550	20-22May2017	Jan 17- 20 2018	MoH, WHO, Unicef, MSF-E
Malakal Town	20,000	19,200		22,200	22,200	18-24Mar2017	Jan 5 - 9 2018	MoH, WHO, Unicef, MSF-E
Juba	214,887			206,292	206,292	9Sep - 24Nov 2017	Apr 24-28 2018	MoH, WHO, Unicef, MSF-F & Spain
Malakal PoC	24,424	23,691	34,291	34,291	68,582	19-23March 2018	Apr 17-21 2018	MoH, WHO, Unicef, IOM
Wau IDPs	40,499	39,284	56,860	56,860	113,720	19-23March 2018	Apr 17-21 2018	MoH, WHO, Unicef, IOM
Torit	180,169	174,764	174,764	174,764	349,528	30Jun-7Jul 2018	28Jul- 6Aug 2018	MoH, WHO, Unicef, SCI, CARE
Yirol East & West	170,189	165,083	165,083	165,083	330,167	20-29 July 2018	TBD	MoH, WHO, Unicef, LiveWell
Lankien	38,000	36,860	36,860	36,860	73,720	28May -13Jun2018	TBD	MoH, WHO, Unicef, MSF-H
Panyijiar	75,000	72,750	75,000	75,000	150,000	16-22May2018	TBD	MoH, WHO, Unicef, IRC
Leer	50,000	48,500	48,500	48,500	97,000	11-Jun-18		MoH, WHO, Unicef, MedAir
Totals	824,808	800,064	591,358	831,400	1,422,759			

- Cholera prevention and response activities are already underway to mitigate the risk of cholera outbreaks in cholera transmission hotspots
- These efforts are critical now at the rain season is starting for the states in the Southern parts of the country.
- The use of oral cholera vaccines alongside WASH and other interventions is critical to these efforts
- Preventive vaccine campaigns (with oral cholera vaccines) for the first half of 2018 are listed in the table
- The National Cholera Control Plan is being finalized by a consultant secured with support from the GTFCC
- Validation of the National Cholera control plan is planned for August 2018
- A consignment of 96,285 doses of oral cholera vaccine from the ICG arrived in the country on 4Jul 2018 for the pre-emptive campaign in Leer county
- Another 352,660 doses of oral cholera vaccine from the GTFCC arrived in the country on 18 July 2018 for the campaigns in Panyijiar and Yirol

- Oral cholera vaccine campaigns completed in 2018 include:
 - Malakal Town (2nd round)
 - Aburoc IDPs (2nd round)
 - Malakal PoC (1st & 2nd round)
 - Wau PoC+IDPs (1st & 2nd round)
 - Juba Town (1st & 2nd round)
 - Panyijiar (1st round)
 - Leer Town (1st round)
 - Yirol East and Yirol West (1st round)
- Upcoming campaigns for 2018
 - Panyijiar (2nd round)
 - Torit (1st round)
 - Yirol East and Yirol West (2nd round)
- Currently ongoing campaigns in July 2018
 - Leer county outside Leer town (1st round)

Oral cholera vaccine campaigns administrative coverage - 2018



	2018 OCV campaig	ns	First	round	Second round		
	Site	Target	Coverage	Coverage	Coverag	Coverage %	
1	Malakal Town	19,200			12,393	64.5%	
2	Aburoc IDPs	9,683			8,484	87.6%	
3	Malakal PoC	23,447	24,277	103.5%	22,588	96.3%	
4	Wau IDPs	37,048	36337	98.1%	35887	96.9%	
5	Budi county	89,377			94,128	105.3%	
6	Juba	216,852			201,737	93.0%	
7	Panyijiar	75,000	63,000	84.0%			
8	Lankien+Pieri	38,000	22,712	59.8%	6,294	16.6%	
9	Leer Town	10,000	2,892	28.9%			
	Yirol East & Yirol						
10	West	165,081	156,682	94.9%			
	Total	348,576	305,900	87.8%	381,511	96.4%	

The following OCV campaigns have been completed in 2018:

- 1. Malakal Town (2nd round)
- 2. Aburoc IDPs (2nd round)
- 3. Budi county (2nd round)
- 4. Malakal PoC (1st & 2nd round)
- 5. Wau PoC+IDPs (1st & 2nd round)
- 6. Juba (2nd round)
- 7. Panyijiar (1st round)
- 8. Leer town (1st round)
- 9. Lankien (1st round)
- 10. Pieri (1st & 2nd round)
- 11. Yirol East & Yirol West (1st round)



Preparedness| Ebola preparedness and preventive activities

Ebola DR Congo update & risk to South Sudan

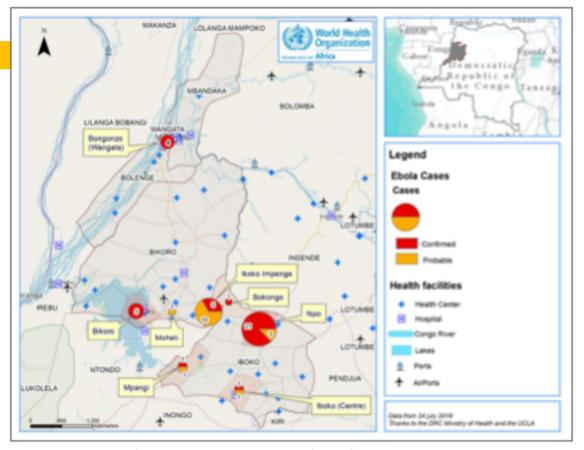
Situation as of 25 July 2018

Confirmed cases: 38 Probable cases: 16

Total cases: 54 (33 deaths)

CFR (probable & confirmed cases) - 61%

- On 24 July 2018, the MoH DR Congo declared the end of the ninth outbreak of Ebola virus disease (EVD) in the country.
- The epidemic affected 3 health zones Bikoro (10 confirmed cases, 11 probable & 18 deaths); Iboko (24 confirmed cases, 5 probable & 12 deaths); & Wangata (4 confirmed cases and 3 deaths).
- Seven health workers including 2 deaths were affected.
- Recombinant vesicular stomatitis virus—Zaire Ebola virus (rVSV-ZEBOV) vaccines were delivered to Kinshasa by WHO - The initial vaccination is targeting immediate contacts to confirmed cases, contacts of contacts and frontline health workers. Since 21 May 2018, a total of 3,481 people have been vaccinated in the three affected health zones
- WHO considers the public health risk associated with the recent Ebola virus disease outbreak to be low at national, regional and global levels. However, EVD is endemic in DR Congo, and may re-emerge at any time.



EVD Preparedness activities in South Sudan

- 1. Laboratory training conducted from 2nd to 7th July 2018 and covered
 - 1. Laboratory biosafety
 - 2. Ebola RDT testing
 - 3. Molecular testing of Ebola using GeneXpert
- 2. Ebola preparedness training completed for health workers in Yei town
- 3. On 26 July, dissemination of Ebola contingency completed partners and donors
- 4. Ebola virus disease training of health workers, partners and stakeholders in high risk states is being completed this week in Yei, Nimule Yambio, Tambura, and Juba
- 5. Simulation planned to test the EVD contingency plan [14 Aug 2018]
- 6. IPC capacity enhancement: guidelines; training; supplies
- 7. Other activities underway: surveillance; screening at JIA

Response Su	Response Suspect outbreaks in 2018									
Date of report	Disease suspected	Number cases (deaths)	County	Payam	Status of investigations					
13Mar18	meningitis	16 (00)	Duk	Ayueldit	On 12 Mar 2018; a 3 year old male from Buongjok area, Ayueldit payam was admitted to Padiet PHCC. The health partner SMC requested for guidance on managing the case and the WHO Bor team shared the meningitis case management guidelines. Surveillance was stepped up but no additional cases were identified.					
17Feb18	meningitis	173 (31)	Torit	lyire and Imurok	After rumors of strange illness in lyire, several RRT verification and response missions have been undertaken since 20Feb18. Torit county surpassed in the alert and epidemic thresholds in week 7 and week 9 respectively. There was no conclusive laboratory confirmation due to sample contamination. Overall coordination, case surveillance, line listing, and investigation are ongoing. Transmission declined after week 9 with the weekly attack rate falling below the alert and epidemic threshold in weeks 11-18, 2018. Plans underway to conduct meningitis training for the NRRT and laboratory team at NPHL & in the state hubs					
10Mar18	meningitis	3 (0)	Cueibet		Since 10 Mar 2018, at least three suspect meningitis cases have been reported by CUAMM in Cueibet hospital. However, no samples were collected.					
02Feb2018	meningitis	52 (06)	Aweil South (14cases) Aweil East (18 cases) Aweil West (11 cases) Aweil North (4 cases)	Aweil hub	Since 2Feb2018, at least 52 suspect cases (6 deaths) have been reported in Aweil hub. Six samples positive for <i>Streptococcus pneumoniae</i> following rapid pastorex testing or showed gram positive diplococci on gram stain. None of the affected counties exceeded the alert threshold for meningitis.					
06Jan18	meningitis	03 (00)	Abyei and Twic	Rumkor and Pan- nyok	The two suspect cases were treated in Agok hospital on 4 Jan and 29 Jan respectively with initial diagnoses of severe malaria but final diagnosis was bacterial meningitis. Rapid pastorex testing sample for the 2 nd & 3 rd suspect case from Twic and Abyei counties respectively were positive for <i>Streptococcus pneumoniae</i> .					
14Feb18	meningitis	21(03)	Wau (Jur River)	Udici, Roc Roc Dong	Since 14 Feb; 20 suspect meningitis cases have been reported from Wau (11 cases - 2deaths) and Jur River (9 cases - 1 death) counties. A suspect case involving a 45 year old male from Jur River was admitted in Comboni hospital on 28 Feb 18. PCR testing was positive for <i>Streptococcus pneumoniae</i> . Another suspect case tested positive for NmA by rapid pastorex at NPHL on 27/4/18.					

Date of report	Disease suspected	Number cases (deaths)	County	Payam	Status of investigations
16Mar2018	Measles	08(01)	Mayom	Riak & Lol Maroal	Suspect measles cased reported from Riak payam in Nyebola village since 9 Mar 2018. Four samples were obtained by MSF-CH for testing. Three of the four samples tested were positive for rubella IgM.
16Feb18	Health effects of petroleum drilling	Unspecified	Pariang	Pariang	A newswire indicates the Mayor of Pariang in Ruweng State has appealed to the Ministry of Health to establish some health conditions affecting people in the oil producing area. bit.ly/2EIndTP #SouthSudan. Initial verification details to follow
31Mar2018	Suspect meningitis /malaria	12(08)	Gogrial West	Kuach South	On 28 th Mar 2018; the Director Gogrial West reported community deaths in Kuach South that were verified by the RRT on 29 Mar 2018. The clinical and lab tests on suspect cases were consistent with malaria and the cases responded to treatment with ACTs. All the deaths were 10 years and above and 50% of the deaths were 20 years and above. Given the dramatic nature of symptoms, the other differential diagnosis to keep an eye on is epidemic meningitis. No new cases reported in weeks 14 and 15.
12/Apr/18	pertussis	18(00)	Fangak	Bei	Suspect pertussis cases have been reported by Mandeang PHCU and Kuephone PHCU in Fangak county. At least 11 suspect cases have been reported from Bei payam and another 7 suspect cases from Jiath. The response instituted by the partner CMA - entails treatment of cases and prophylaxis to close contacts and enhancing routine immunization for the infants.
22/05/18	cholera	2	Lopa	Imehejek	Two suspect cholera cases reported from Imehejek, Lopa from 22May18; the index ate cold food at a local market; direct RDT positive for cholera; all two samples negative for cholera after culturing in NPHL.
21/05/2018	measles	40	Rumbek Center	Teyau	Eight suspect measles cases reported from Teyau, Rumbek Centre - MMT dispatched for the investigation. Specimens obtained. Outbreak confirmed & reactive vaccination done.
23/05/18	measles	2	Mayom	Tam & Wangbur	Two suspect measles cases reported from Mayom (Tam & Wangbur payams) samples sent to Juba by MSF-CH
16/05/18	measles	1	Torit	Nyong	One suspect measles case reported from Nyong payam in Torit. Specimen collected

Date of report	Disease suspected	Number cases (deaths)	County	Payam	Status of investigations
30/05/2018	Acute jaundice	01(00)	Torit	Torit town	On 30 May 2018, a 2year and eight month child was admitted to Torit Hospital with fever, yellow eyes, and vomiting, Specimen obtained for testing and sent to Juba. First test results in week 26; showed the sample was negative for HEV by PCR. Further tests were IgM negative for YF, ZIKV, CHIK, WNV and DEN.
28/05/2018	Measles	2 (00)	Awerial		Two suspect measles cases reported and investigated in Awerial county. Samples have been collected and shipped to Juba for laboratory testing.
26/06/2018	Measles	8	Yirol East		Eight suspect measles cases have been reported and investigated in Adior payam. Samples have been collected for testing.
26/06/2018	Measles	1	Yirol West		One suspect measles cases was reported in week 26.
10/06/2018	Measles	11	Bentiu PoC		11 suspect measles cases were reported in Bentiu PoC from 10 June 2018. Samples have been obtained for laboratory testing
28/06/2018	Measles	6	Jur River		New suspect Measles cases reported from (Thilij) village in Wau Bai payam in Jur River county, an investigation team dispatched on 28 th June and they investigated & collected 6 blood samples
02/07/2018	Measles	6(0)	Twic		Five suspected measles cases have been reported in Twic County. They were investigated and samples were collected pending transportation to Juba. Linelisting and investigation reports had been prepared.
13/07/2018	cholera	Deaths	Awerial	Magok	On 13 th July; suspect cholera deaths were reported from Magok, Awerial county. Initial verification by MoH/WHO has not revealed suspect cholera deaths in the area. Further verification by the CHD revealed on additional information to confirm the alert.
25/07/2018	Acute Jaundice	2 (02)	Leer TPA	Leer Town	Two AJS (suspect HEV) deaths reported in Leer TPA are being investigated. Surveillance has been strengthened to detect and investigate subsequent cases; and WASH has been stepped up.
20/07/2018	measles	1	Aweil Center		A suspect measles case reported from Aweil Center county and investigated (sample collected for testing).

This bulletin is produced by the Ministry of Health with Technical support from WHO

For more help and support, please contact:

Dr. Pinyi Nyimol Mawien
Director General Preventive Health Services
Ministry of Health
Republic of South Sudan

Telephone: +211916285676

Dr. Mathew Tut Moses
Director Emergency Preparedness and Response (EPR)
Ministry of Health

Republic of South Sudan Telephone: +211922202028

Notes

WHO and the Ministry of Health gratefully acknowledge the surveillance officers [at state, county, and health facility levels], health cluster and health pooled fund (HPF) partners who have reported the data used in this bulletin. We would also like to thank ECHO and USAID for providing financial support.

The data has been collected with support from the EWARS project. This is an initiative to strengthen early warning, alert and response in emergencies. It includes an online, desktop and mobile application that can be rapidly configured and deployed in the field. It is designed with frontline users in mind, and built to work in difficult and remote operating environments. This bulletin has been automatically published from the EWARS application.

More information can be found at http://ewars-project.org







