South Sudan

MUAC Screening Report

W16 2019 (Apr 15-Apr 21)

For more information, please contact:

Rebecca Alum
Director of Nutrition
Ministry of Health
Republic of South Sudan

Email: alumwilliamg@gmail.com

Marina Adrianopoli
Technical Officer for Nutrition
World Health Organization
Republic of South Sudan

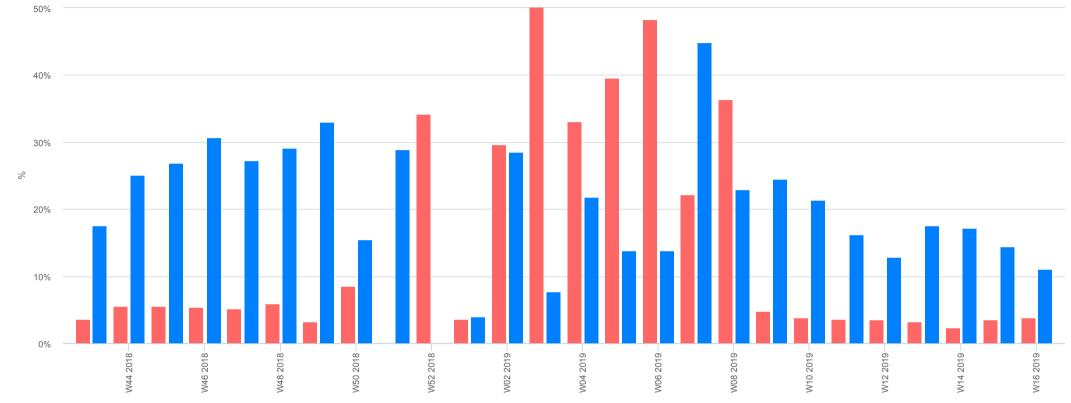
Email: madrianopoli@who.int

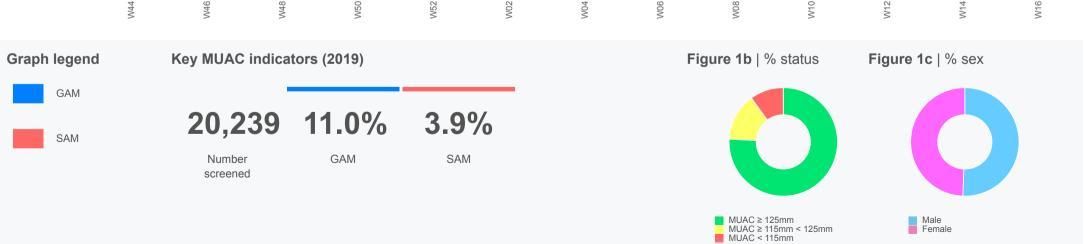




Printed: 20:51 Sunday, 28 April 2019 UTC

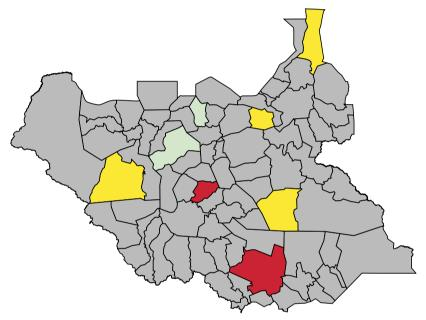
Figure 1a | Proportion of Health Facility MUAC Screenings Indicating SAM and GAM in children under five (2019)







Map 1 | Proportion of Health facility MUAC screening indicating GAM (acute malnutrition) in children under five (2019)



Hub	Week 16				2019			
	# HFs reporting	# of screenings	% s Yellow	% Red	# HFs reporting	# of screenings	% Yellow	% Red
Aweil	0	0	0.0%	0.0%	0	0	0.0%	0.0%
Bentiu	1	396	7.3%	7.6%	4	6,720	3.2%	2.3%
Bor	3	202	16.8%	3.5%	19	2,151	7.8%	2.4%
Juba	1	104	3.8%	0.0%	15	4,683	28.3%	0.4%
Kwajok	0	0	0.0%	0.0%	1	96	3.1%	2.1%
Malakal	2	232	6.5%	0.4%	4	438	6.8%	0.5%
Rumbek	1	202	13.9%	9.9%	16	4,895	20.9%	36.6%
Torit	0	0	0.0%	0.0%	0	0	0.0%	0.0%
Wau	1	360	15.3%	0.0%	10	1,256	7.8%	0.9%
Yambio	0	0	0.0%	0.0%	0	0	0.0%	0.0%
South Sudan	9	1,496	11.0%	3.9%	69	20,239	14.1%	10.0%

Proportion of Health facility MUAC screening indicating GAM in children under five



